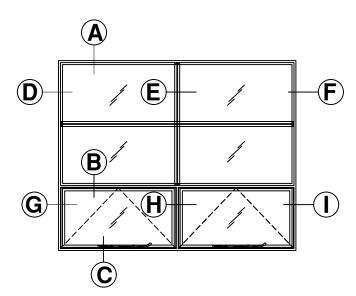


AWNING WINDOW WITH FIXED



SPECIFICATIONS

C4100

AWNING WINDOW W/FIXED Carbon Steel(option stainless steel).

Window Hinge: Steel Post in Barrel w/Ball Bearings Window Lock: Latch Sash Lock Window operation: Stay Bar

Glazing:

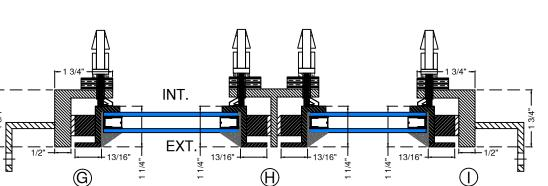
Type: Double (Single and triple Available) Glass: CARDINAL 366 over clear tempered Spacer: Dark Bronze Thickness: 5/8", 7/8" Glazing Orientation: Exterior Stop Type: Factory Wet Glazed Muntin: 1-1/4" for TDL

Weather Strip: Adhesive Backed

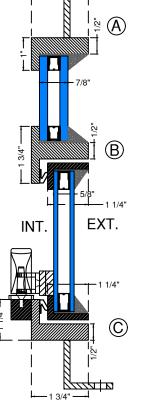
<u>Sill:</u> Frame Depth: 1-3/4"

Finish:

Thermally Bonded Galvanized Paint Finish Options Specify Color Paint: Standard and Custom 2 coats of epoxy Base Primer 2 coats of Acrilic Lacquer Paint 3 coats of Clear Polyurethane



Patina finishes available as an upgrade



3/4

